### **GOAL 17**

United Nations Statistics Division

High Level Political Forum New York

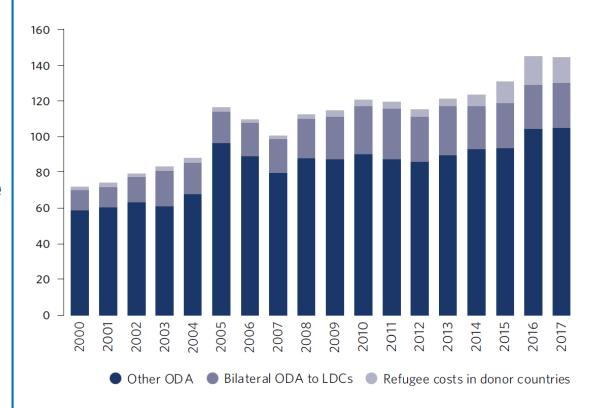








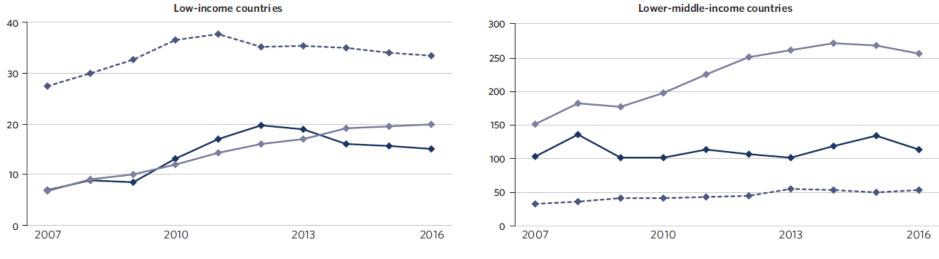
ODA from DAC member countries dropped slightly in 2017, mainly due to lower costs for refugee assistance. Net official development assistance from OECD-DAC countries, 2000-2017 (billions of constant 2016 US\$)





#### **Remittances** are a lifeline for families and communities in **low**and **middle-income** countries

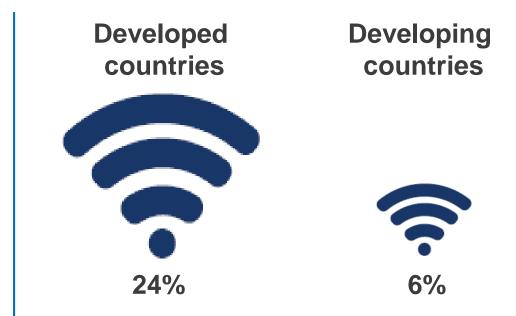
Volume of foreign direct investment (FDI), ODA and personal remittances flows, 2007-2016 (billions of current US\$)





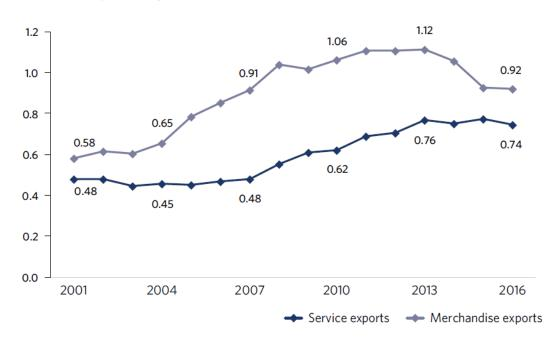


High-speed fixed broadband Internet connection remains largely inaccessible across the developing world.





Share of global merchandise and service exports from least developed countries, 2001–2016 (percentage)

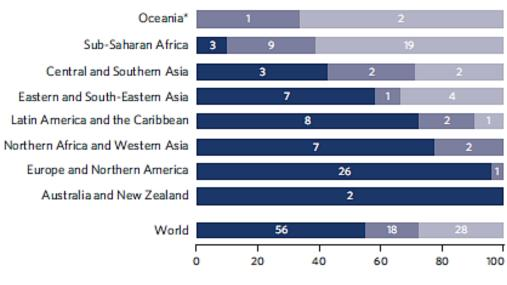


LDCs' share of world merchandise exports fell between 2013 and 2016, after a long period of increase.





Number and proportion of countries implementing national statistical plans, by funding status, 2017 (number and percentage)



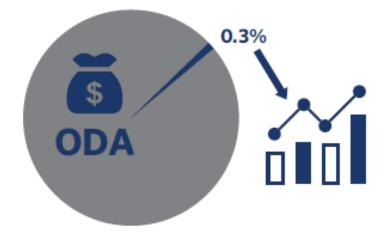
Fully funded I Not fully funded I Funding information not available

Note: Data labels represent the number of countries implementing national statistical plans. The horizontal axis and the length of the bar describes the proportion of countries implementing such plans. Most countries in sub-Saharan Africa have national statistical plans, but only 3 of them are fully funded

SUSTAINABLE DEVELOPMENT GOALS



#### The share of ODA for statistical capacity-building has hovered at around 0.3% since 2010, despite growing demands







### SUSTAINABLE DEVELOPMENT GOALS